

INTERIOR DOORS



A DIVISION OF MHP GROUP



Our Doors

Designed and manufactured in Italy, our wood doors are uniquely crafted for functional style and durability. Each door measures at 44 mm in thickness and is built with a honeycomb core adding weightlessness to its motion.

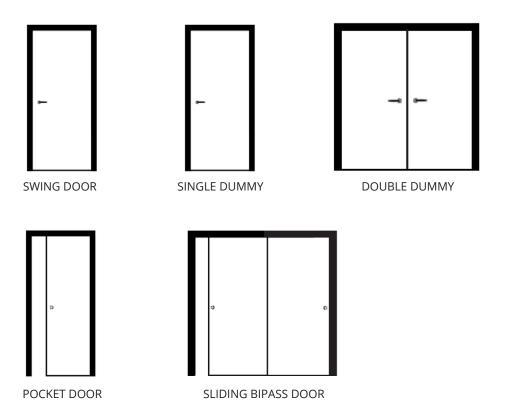
Each door is layered with a 4mm HD laminated board offered in a variety of exquisite finishes.

With detailed craftsmanship and over 70 years of experience, we are proud to work in partnership with ZANINI ITALIA.






Interior Doors



Suite Entry Doors



Finishes



^{*}Actual finishes may differ slightly from the digital swatch samples above. *Suite Entry doors are available in additional finishes; inquire for details.

-







Flush Door

Door Frames

Our door offerings support both rabbeted and flush door concepts.

Accomodating sizes:

```
24" wide x 7 ft. high (600 mm x 2100 mm)
26" wide x 7 ft. high (650 mm x 2100 mm)
28" wide x 7 ft. high (700 mm x 2100 mm)
30" wide x 7 ft. high (750 mm x 2100 mm)
32" wide x 7 ft. high (800 mm x 2100 mm)
34" wide x 7 ft. high (850 mm x 2100 mm)
36" wide x 7 ft. high (900 mm x 2100 mm)
```



Suite Entry Doors

Taking style inside and out; the experience begins once you walk through the door.

Our suite entry doors are built with three key factors in mind: *safety, durability, and design*.

Each wood door and its components are fire rated to a maximum capacity of *30 minutes*.



Door Hardware

Using only the highest quality in door hardware, each door is finished with a Colombo Design lever.

Colombo Design is recognized as the leading door hardware manufacturer in Italy know for exceptional quality and design.

We offer a range of styles and finishes from the Robotech collection suited to fit the needs of projects with the following door functions:

Swing doors
Single dummy swing doors
Double dummy swing doors
Suite entry doors









C



We offer round and square hardware kits from Colombo Design for bipass and pocket door functions.

Bipass Door Open Kit







Bipass Door Open SQ Kit



Pocket Door Open Kit







Pocket Door Open SQ Kit









All doors and jambs are machined to accomodate AGB magnetic mortise cases, strikes and anuba hinges.







Easy-fix XT Strike



Minimal XT Strike

 $\overline{11}$ $\overline{12}$



AGB Anuba Hinge



AGB Eclipse Hinge

Hinges

AGB Anuba Hinge

Each rabbeted door comes equipt with standard AGB anuba hinges available in various finishes.

AGB Eclipse Hinge

For a minimal, sleek, concealed look, all flush doors are paired with AGB Eclipse hinges and covers.

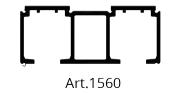


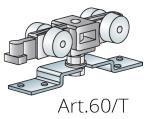


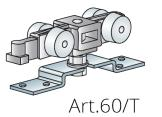


To support our sliding door systems, kits by Terno Scorrevoli add a modern element while allowing for ease of functionality.

1560/60SR KIT COMPONENTS











Art.46



Art.46

Art.45





20 Alex Avenue Woodbridge, ON, Canada L4L 5X1

(905) 265-0055 | info@linearinteriorsystems.com www.linearinteriorsystems.com